Multicarrier Modulation For 5g Mobile Applications

M.Banupriya^{#1} And Dr.M.Maheswari^{*2}

^{#1}PG Student, ECE Dept, K.Ramakrishnan College of Engineering, Trichy, Tamilnadu, India ^{*2} Professor, ECE Dept, K.Ramakrishnan College of Engineering, Trichy, Tamilnadu, India

Abstract: Universal filter multi carrier (UFMC) is one of the promising multi carrier modulation techniques for next generation wireless communication systems. UFMC is by all accounts most alluring on the grounds that it gives better sub carrier partition like FBMC and less many-sided quality like OFDM (Orthogonal Frequency Division Multiplexing). In this paper, Orthogonal Frequency Division Multiplexing (OFDM) and Universal Filtered Multi-Carrier (UFMC) are looked at and PAPR is dissected by applying diverse subcarriers and tweak. The execution of proposed method is assessed for different outline parameters including channel length, FFT size and Bits per sub carrier. Accordingly, to plan a novel waveform for 5G correspondences with less Peak to Average Power Ratio and high Spectral effectiveness. The recreation comes about demonstrate that UFMC furnishes better PAPR diminishment as contrasted and OFDM method. **Keywords:** IOT, OFDM, PAPR, UFMC, WRAN.

I. Introduction

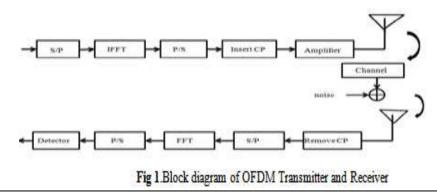
Orthogonal Frequency Division Multiplexing (OFDM) is the most well known multi-bearer tweak procedure which is being utilized as a part of fourth era remote correspondence [1]. Be that as it may, over the most recent couple of years, the quantity of clients and the interest for higher information rates has expanded exponentially thus, cutting edge remote correspondence frameworks must have the capacity to manage vast quantities of clients and give a considerably higher information transmission rate utilizing less mind boggling frameworks. The unique highlights of 5G when contrasted with 4G are IoT(Internet of Things), M2X correspondences, Tactile Internet, WRAN (Wireless Regional Area Network) and Very extensive information rate remote availability (upto 10Gb/s). These applications can't be fulfilled by OFDM procedure. Keeping in mind the end goal to serve every one of these necessities, new multi transporter regulation strategy like Universal Filter Multi Carrier (UFMC) has been presented.

Whatever is left of this paper is sorted out as takes after. Area 2 will be committed to a concise survey of the distinctive waveforms, giving the essential foundation to begin the correlation among the contenders. Area 3 presents the reenactment parameters. At that point we portray the metric utilized for contrasting them, trailed by the outcomes and examination segment. The paper closes with a conclusion.

2.1 OFDM SIGNAL

II. Waveform Contenders

At the transmitter, we have info - a surge of D bits. Assume we have NFFT sub-transporters. At that point we should transmit D= NFFT= NSYM images, where every image has NFFT bits. The bits in each is then sustained into a serial-to-parallel converter and regulated. It is workable for various sub-carriers to utilize diverse regulation plans. A converse quick Fourier change (IFFT) is performed on the NFFT complex numbers. The stream is sustained to a parallel to serial converter. Subsequently the yield flag is an arrangement of NSYM images where every image has NFFT tests.



2.2 DRAWBACKS OF OFDM

OFDM has certain requirements like cyclic-prefix overhead, Sensitivity to recurrence counter balance CFO, Spectral re-development and High PAPR makes it not the most reasonable waveform for all the concentrated on utilizations of 5G.

2.3 UFMC WAVEFORM GENERATION

To defeat the issues of the OFDM we ought to have another waveform contender for supplanting OFDM in 5G physical layer[4]. The new waveform ought to accomplish the offbeat gathering and transmission, non-orthogonal waveforms for better ghastly proficiency and low dormancy.

UFMC is the technique that joins the benefits of orthogonality OFDM and channel bank in FBMC. Rather than sifting every transporter like in FBMC, squares of carriers called sub-groups are separated. Each sub-band contains various bearers and the channel length will rely on the width of the sub-band. Fig. 2& 3 demonstrates the procedure of transmission and gathering in a UFMC framework. Here, the mind boggling images produced from the modulator (QAM) are connected to serial to parallel converter bringing about a piece of streams and nourished as contribution to their particular IFFT. The length of N focuses IFFT output is changed over back to serial per piece and that yield will be separated with a heartbeat molding channel of length L. The general data transfer capacity and the aggregate number of subcarriers are separated into number of sub groups. The channel is chebyshev channel. The yield of each channel is included and the subsequent flag is gone through channel. The info information spoke to by X is changed over to B sub-pieces. What's more, each sub-piece is gone through N point IFFT speaking to with framework 'V'. The yield of IFFT will be serialized and going through channel speaking to with grid 'F'. For the ith sub-band the information squares speak to with Si,k IFFT framework with Vi,k and channel with Fi,k. The yield of filter bank is appeared in equation 1.

X $\mathbf{k} = \sum_{i=1}^{n} \mathbf{F} \mathbf{i}, \mathbf{k} \mathbf{V} \mathbf{i}, \mathbf{k} \mathbf{S} \mathbf{i}, \mathbf{k}$ (1) Where Si, k represents data blocks F i, k represents Chebyshev filter

V i, k represents IFFT to eplitz matrix

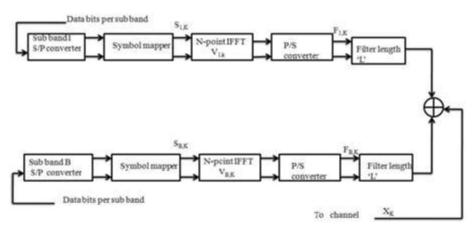


Fig 2.Block diagram of UFMC Transmitter

Figure 3 demonstrates the square chart of UFMC Receiver. They got information from the channel is given to the serial to parallel convertor and afterward went through FFT to demodulate the information. After that the yield of FFT is given to parallel to serial converter. It changes over all the parallel information streams into single stream. The image demapper change over the images into bits and unique information is recovered.

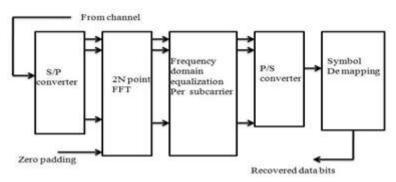


Fig 3.Block diagram of UFMC Receiver

III. Analysis Of Ufmc

The channel utilizing as a part of UFMC is Dolph-Chebyshev of length 'L'. Length of channel relies on the span of sub-band that is the quantity of bearers in sub-band[7]. Table 1 gives the recreation set up to assess the execution of proposed PAPR. The proposed system is likewise contrasted and OFDM method, to break down the viability in PAPR diminishment, MATLAB stage has been utilized.

SYSTEM PARAMETERS	VALUE
SUBCARRIERS PER PRB	12
PRBS	50
N	1024
L	72
SIDELOBE ATTENUATION	60DB

 Table 1 Recreation Setup

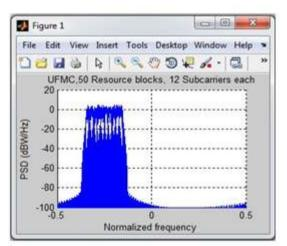


Fig 4. Frequency response of UFMC

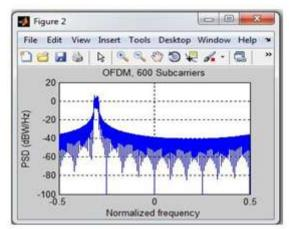


Fig 5.Frequency response of OFDM

The frequency reaction of OFDM and UFMC coming about as appeared in Fig 4&5. Contrasting the plots of the otherworldly densities for OFDM and UFMC plans, UFMC has brought down side lobes. This permits a higher use of the assigned range, prompting expanded phantom productivity.

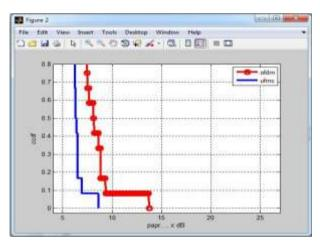


Fig 6. PAPR analysis of UFMC and OFDM

Fig 6 demonstrates the top to-normal proportion (PAPR) exhibitions of UFMC and OFDM. The UFMC accomplishes a less PAPR and OFDM has high PAPR. PAPR for OFDM=14dB

PAPR for UFMC=8.5dB

IV. Conclusion

The 4G innovation makes utilization of OFDM framework which has certain shortcoming, for example, low unearthly productivity and high PAPR[7]. These issues are handled by UFMC. Particularly, the UFMC signals are delivered and separated with Dolph-Chebyshev channel. In this paper, PAPR of UFMC signals are contrasted and OFDM is finished by Matlab programming utilizing the framework parameters. The framework parameters like size of FFT, regulation plans and number of subcarriers. It is inspected from the yield that UFMC has high otherworldly productivity and less PAPR than OFDM. So UFMC is a proper technique for satisfying 5G applications when contrasted with OFDM.

References

- Denis J. and Pischella M., "A Generalized Convergence Criterion to Achieve Maximum Fairness among Users in Downlink Asynchronous Networks Using OFDM/FBMC", IEEE Communications Letters, Vol. 18, no. 11, Nov 2014.
- [2]. Geng S. and Xiong X., "UFMC System Performance Analysis for Discrete Narrow-band Private Networks", Oct 2015.
- [3]. Kang A.S. and Renu Vig, "Simulation Analysis of Prototype Filter Bank Multicarrier Cognitive Radio under Different Performance
- Parameters", Indonesian Journal of Electrical Engineering and Informatics (IJEEI) Vol.3, no. 3, pp. 157~166, Sep 2015
 [4]. Krishna Kishore K., Rajesh Umar P. and Jagan Naveen V. "Comprehensive Analysis of UFMC with OFDM and FBMC", Indian Journal of Science and Technology, Vol 10(17), May 2017.

International Conference on Electrical, Information and Communication Technologies (ICEICT -2017)

- [5]. Praneeth Kumar P. and Krishna Kishore K., "BER and PAPR Analysis of UFMC for 5G Communications", Indian Journal of Science and Technology, Vol 9(S1), Dec 2016.
- [6]. Rani P., Baghland S. and Monga H. "Hybrid PAPR Reduction Scheme for Universal Filter Multi-Carrier Modulation in Next Generation Wireless Systems", Adv Syst Sci Appl 2017; 4; 22-33, 2017.
- [7]. Raza Jafri A. and Majid J. "Hardware Complexity Reduction in Universal Filtered Multicarrier Transmitter Implementation", July 2017.